
Jukebox - New Wave Plus





- Square Tower (1.9m)
- Angled Tower (1.5m)
- Slide (1.9m)
- Climbing Wall (1.5m)
- Rope Ramp (1.5m)
- Ring Crawl Tunnel
- Inclined Bridge
- Lookout Tower
- Net Seat
- Ball Blast Play Panel
- Spinball Play Panel



Option A-Dark Blue/Yellow (Shown)



Option B-Purple/Lime Green



Option C-Green

Code - JB/NEW/*2

Age

5-12 years

Materials

Laminated Timber

Compact Grade Laminate (CGL)

Galvanised or Painted Mild Steel

Nylon Steel Cored Rope Stainless Slide

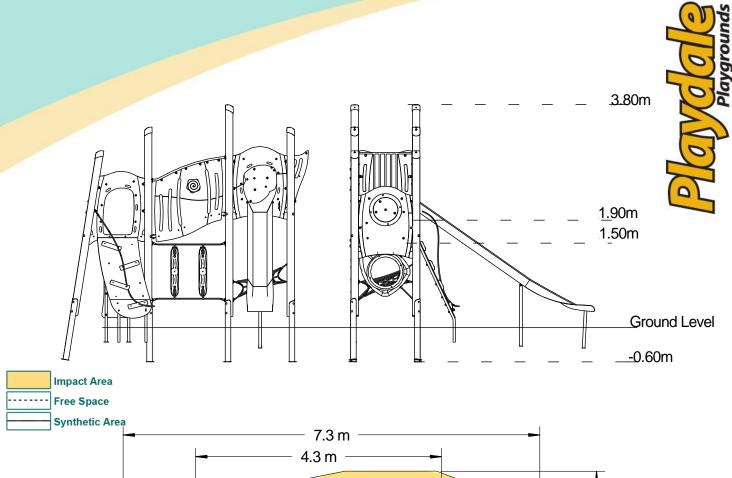
Sawn Timber

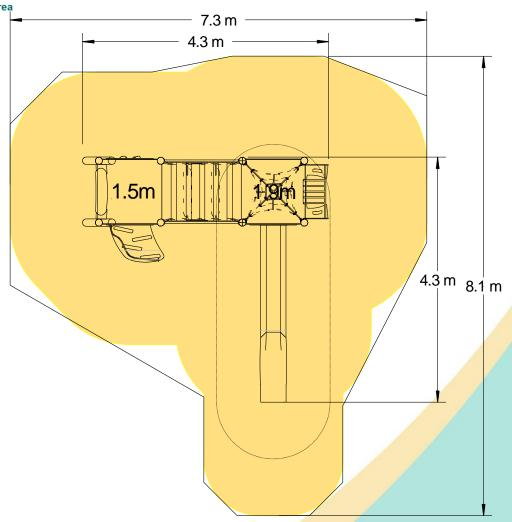
Various Plastic Mouldings

Technical Information		
Equipment Dimensions		
Length / Width / Height	4.4m x 4.4m x 3.8m	
Surfacing and Area Required		
Recommended Minimum Space L/W/H	7.7m x 8.0m x 5.0m	
Max Gradient of Ground	1 in 50	
Free Height of Fall	1.9m	
Impact Area	40.16m ²	
Synthetic Area (i.e. EPDM / Wetpour / Synthetic Grass etc.)	41.72m ²	
Loosefill at 250mm (i.e. Bark / Cushionfall / Sand)	13m³	
Grasslok Tiles	55m²	
Installation Information	Steel Ground Fixed	Surface Fixed (if different)
Installation Time	2 Person(s) 11 Hour(s)	
Overall Weight	805kg	
Heaviest Part	40kg	
Largest Part	2.4m x 0.9m x 0.6m	
Longest Part	3.7m	
Concrete Required	0.8m³	
Certified to EN 1176		









Click here for more information & downloads

