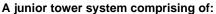
Jukebox - Heavy Metal Plus





- 3 x Square Towers (1.5m)
- Square Tower (1.9m)
- Tube Slide (1.9m)
- Fireman's Pole (1.5m)
- Inverted Climber (1.5m)
- Climbing Wall (1.9m)
- Rope Ramp (1.5m)
- Rope Climb (1.5m)
- Twisted Scramble Net (1.5m)
- Ring Crawl Tunnel
- Arched Tunnel
- Net Tunnel
- Bridge
- Inclined Bridge
- Inclined Net Pit
- Climber with Fireman's Pole (1.5m)







## Code – JB/HEA/\*2 Age

5-12 years Materials

Laminated Timber

Compact Grade Laminate (CGL)

Galvanised or Painted Mild Steel

Nylon Steel Cored Rope

Stainless Steel Tube Slide

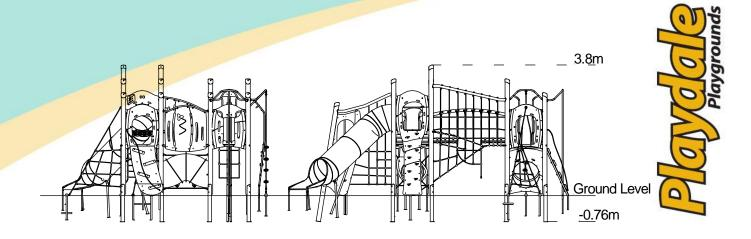
Stainless Steel
Sawn Timber

Various Plastic Mouldings

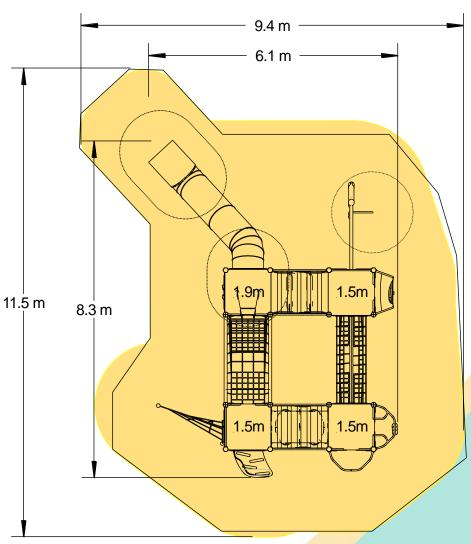
## Technical Information **Equipment Dimensions** Length / Width / Height 7.9m x 5.8m x 3.8m **Surfacing and Area Required** Recommended Minimum Space 12.0m x 9.5m x 5.0m Max Gradient of Ground 1 in 50 Free Height of Fall 1.9m 79.25m<sup>2</sup> Impact Area Synthetic Area 77.14m<sup>2</sup> (i.e. EPDM / Wet Pour / Synthetic Grass etc.) Loosefill at 250mm 25m<sup>3</sup> (i.e. Bark / Cushionfall / Sand) 96m<sup>2</sup> **GrassLok Tiles** Surface Fixed **Installation Information Steel Ground Fixed** Installation Time 2 Person(s) 26 Hour(s) **Overall Weight** 1806kg **Heaviest Part** 130kg **Largest Part** 4.1m x 2.8m x 1.0m **Longest Part** 4.1m Concrete Required 1.9m<sup>3</sup> Certified to EN 1176

Click here for more information & downloads









Click here for more information & downloads

